

# **CDP Turkey Climate Change Report 2014**

# Leaders Rising

November 2014



CDP Partner



CORPORATE GOVERNANCE FORUM OF TURKEY Scoring Partner



## **Building on climate change leadership**

The impacts of climate change, water stress and deforestation are today affecting people's lives all over the world and if unchecked will cause devastation for generations to come.

Corporations, investors and governments must take responsibility to create the systemic change we need for an environmentally sustainable economy. For this reason we congratulate those companies that have achieved a position on CDP's 2014 Climate Performance Leadership Index.

All economic activity ultimately depends upon a steady flow of natural goods and services, such as fresh water, timber and food crops, or climate regulation and flood control. These goods and services can be considered the 'income' generated by the world's natural capital, the assets upon which the global economy rests.

However, as is becoming increasingly clear, we are eroding that natural capital base. Businesses and investors are paying increasing attention to the erosion of the world's natural capital. By some estimates, the global economy is incurring unpriced natural capital costs of US\$7.3 trillion/year, or 13% of global output.

CDP has built a unique global system to drive transparency and accountability for business impacts across the earth's natural capital, starting with climate, then moving into water and forest-risk commodities. Our programs are designed to help assess and manage corporate exposures to environmental risks and ultimately to set companies on the path to natural capital leadership.

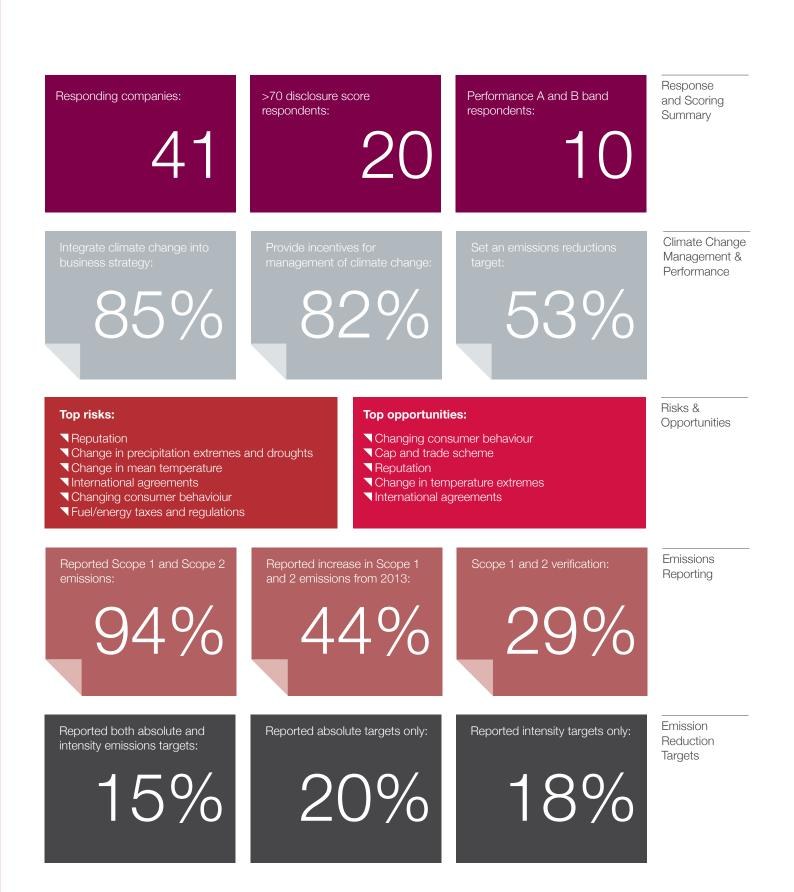
**Deforestation** and forest degradation accounts for approximately 15% of the world's greenhouse gas emissions, the equivalent of the entire transport sector. Land use change for agriculture is the main driver of deforestation, with five agriculture commodities responsible for most deforestation globally: Timber, palm oil, soy, cattle and bio-fuels. CDP's forests program provides the only unified system for disclosing corporate deforestation risk exposure and management information across these key commodities. Discover if you can help reduce your business risks and limit your contribution to deforestation at **cdp.net/forests** 

**Water** security is one of the most tangible and fast-growing social, political and economic challenges faced today according to the World Economic Forum. CDP's water program helps businesses to respond to this challenge, to measure and manage water-related risks in their direct operations and supply chains, and to attain a position of leadership by starting the journey to water stewardship. Find out more at **cdp.net/water** 

Through CDP, major multinationals are using their purchasing power to achieve sustainable supply chains. Our 66 member companies who represent US\$1.15 trillion in annual purchasing spend work with CDP. This enables them to implement successful supplier engagement strategies that reduce emissions, mitigate water and other environmental risks, and protect against escalating costs in supply chains. Join us at **cdp.net/supplychain** 



### **Responding companies snaphot: Turkey 2014**



## **CEO** foreword



One irrefutable fact is filtering through to companies and investors: the bottom line is at risk from environmental crisis.



#### The global economy has bounced back from crisis and a cautious optimism is beginning to pervade the markets. As we embrace recovery we must remember that greenhouse gas emissions continue to rise and we face steep financial risk if we do not mitigate them.

The unprecedented environmental challenges that we confront today—reducing greenhouse gas emissions, safeguarding water resources and preventing the destruction of forests—are also economic problems. One irrefutable fact is filtering through to companies and investors: the bottom line is at risk from environmental crisis.

The impact of climate events on economies around the world has increasingly been splashed across headlines in the last year, with the worst winter in 30 years suffered by the USA costing billions of dollars. Australia has experienced its hottest two years on record and the UK has had its wettest winter for hundreds of years costing the insurance industry over a billion pounds. Over three quarters of companies reporting to CDP this year have disclosed a physical risk from climate change. Investing in climate change–related resilience planning has become crucial for all corporations.

Investor engagement on these issues is increasing. In the US a record number of shareholder resolutions in the 2014 proxy season led 20 international corporations to commit to reduce greenhouse gas emissions or sustainably source palm oil.

As mainstream investors begin to recognize the real value at risk, we are seeing more action from some of the 767 investors who request disclosure through CDP. The Norwegian pension fund, Norges Bank, with assets worth over \$800 billion, expects companies to show strategies for climate change risk mitigation and water management, and have divested from both timber and palm oil companies that did not meet their standards.

There is growing momentum on the policy front with President Obama's announcement of new federal rules to limit greenhouse gases in the US. In the EU, some 6,000 companies will be required to disclose on specific environmental, social and governance criteria as part of their mainstream reporting to investors. In China over 20,000 companies will be required to report their greenhouse gas emissions to the government.

There is a palpable sea change in approach by companies driven by a growing recognition that there is a cost associated with the carbon they emit. Measurement, transparency and accountability drives positive change in the world of business and investment. Our experience working with over 4,500 companies shows the multitude of benefits for companies that report their environmental impacts, unveiling risks and previously unseen opportunities.

We are standing at a juncture in history. With the prospect of a global climate deal coming from the United Nations process, governments, cities, the private sector and civil society have a great opportunity to take bold actions and build momentum in the run up to the Paris 2015 meeting. The decisions we make today can lead us to a profitable and secure future. A future that we can all be proud of.

Paul Simpson Chief Executive Officer, CDP

#### **Main sponsor foreword**



## We are proud to support CDP's, formerly Carbon Disclosure Project, presence in Turkey since

Having played a pioneering role in the Turkish banking sector since its establishment in 1948, Akbank places great importance to initiating projects dedicated to sustainability as well as producing successful results. We always include our principle of being "sustainable" and our objective of "Enduring Leadership" in all our targets. Akbank has always focused on establishing lasting relations with our stakeholders by developing customized solutions in line with the needs and expectations of our customers in every segment through our wide array of products and services portfolio. We also pay special attention to corporate social responsibility projects in various areas from culture and the arts, to education and youth.

At Akbank, we see the struggle against the climate change as an inseparable component of our sustainability targets. We are proud to support CDP's, formerly Carbon Disclosure Project, presence in Turkey since 2010. We have taken numerous measures to reduce the CO<sub>2</sub> emissions of our operations since the day we joined CDP. We are even more eager to conduct further environmental sustainability projects now that our efforts have been honored with the "2013 Best Performance Award" by CDP Turkey.

At Akbank, we make qualified contributions to environmental sustainability with loans for energy saving and renewable energy projects. We define our dedication to this issue as the fundamental principle in our credit facilitating projects, and are careful that the projects we finance do not harm the environment. Our "Credit Analysis Managers" are actively involved in the more efficient evaluation of the environmental risks in all corporate and commercial loan applications and in the improvement of processes.

Alongside our attempts to reduce greenhouse gas emissions, we also provide various products and services to our customers to help them conserve energy, and, as a result, reduce their greenhouse gas emissions. As the first retail bank to publish a Sustainability Report in Turkey, we are proud of providing support to these significant efforts that handle the environmental, as well as the social and economic aspects of sustainability.

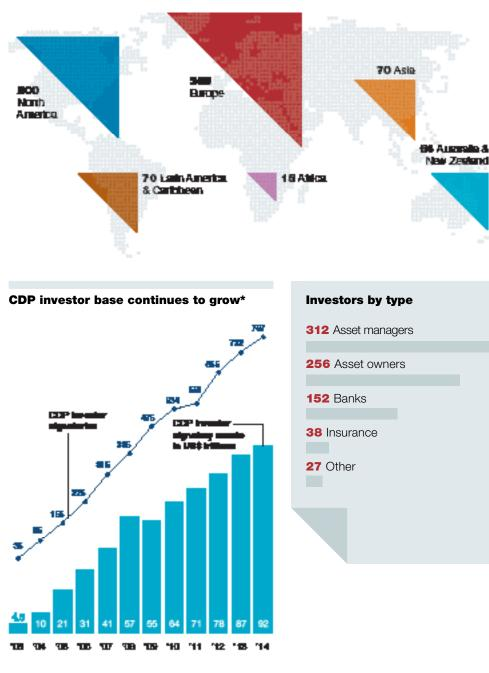
Akbank will continue to focus on sustainability. We will remain a pioneer of change in our industry and in our country in line with global sustainability objectives. Our dedication to this noble cause will keep inspiring our peers and our customers.

Suzan Sabancı Dinçer Chairman, Akbank



CDP works with investors globally to advance the investment opportunities and reduce the risks posed by climate change by asking over 5,000 of the world's largest companies to report their climate strategies, GHG emissions and energy use through CDP's standardized format. To learn more about CDP's member offering and becoming a member, please contact us or visit www.cdp.net/en-US/WhatWeDo/.

#### Where are the signatory investors located?\*



AEGON N.V. ATP Group Aviva plc

Aviva Investors Bank of America Merrill Lynch Bendigo & Adelaide Bank Limited BlackRock Boston Common Asset Management, LLC BP Investment Management Limited California Public Employees Retirement System California State Teachers' Retirement System Calvert Investment Management, Inc. Capricorn Investment Group, LLC Catholic Super CCLA Investment Management Ltd ClearBridge Investments **DEXUS** Property Group Fachesf Fapes Fundação Itaú Unibanco Generation Investment Management Goldman Sachs Group Inc. Henderson Global Investors HSBC Holdings plc Infraprev KLP Legg Mason Global Asset Management London Pensions Fund Authority Mobimo Holding AG Mongeral Aegon Seguros e Previdência S/A Morgan Stanley National Australia Bank Limited Neuberger Berman Nordea Investment Management Norges Bank Investment Management **NEI** Investments Petros PFA Pension Previ Real Grandeza Robeco RobecoSAM AG Rockefeller Asset Management, Sustainability & Impact Investing Group Royal Bank of Canada Royal Bank of Scotland Group Sampension KP Livsforsikring A/S Schroders Scottish Widows Investment Partnership SEB AB Serpros Sistel Sompo Japan Nipponkoa Holdings, Inc Standard Chartered TD Asset Management

The Wellcome Trust

**CDP** investor members 2014 ABRAPP-Associação Brasileira das Entidades

Fechadas de Previdência Complementar

There were 767 investor signatories on 1st February 2014 when the official CDP climate change letter was sent to companies, however some investors joined after this date and are only reflected in the 'geographical' and 'type' breakdown.

#### Introduction



CDP Turkey will continue its efforts to help the most climate change resilient companies to be visible and attract long-term investors.

The CDP Turkey Climate Change Report 2014 marks the fifth anniversary of the CDP operation in Turkey, and demonstrates a significant milestone. Five years after Professor Nicholas Stern's inaugural speech, when the Turkish business community was exposed to the scientific evidence related with the economic implications of climate change, a Turkish industrial company has been included in the global CDP Climate Performance Leadership Index (CPLI) for the first time. The majority of the 187 companies who were awarded an A band and qualified to be included in CDP's new report The A List: CDP Climate Performance Leadership Index 2014<sup>1</sup> are from developed countries. The only developing countries that had A band performers are South Korea with 14 companies, South Africa with eight, India with five, and Greater China and Turkey with one company each. These results show that the most competitive emerging market companies are moving beyond disclosure and demonstrating a superior approach to climate change.

This year we have developed Turkey's first Carbon Disclosure Leadership Index (CDLI). Where the CPLI is a truly global index which includes all A band performers from all countries regardless of their market capitalization, the CDLI is calculated on a regional basis<sup>2</sup>. In Turkey, the CDLI includes the top 10% of scored companies. This year we have one financial and one industrial firm that have achieved scores over 90. The CDLI also includes two privately owned companies that have joined CDP program voluntarily. Turkey's companies have come of age!

Climate change will change the way we live and work. We, as the management and organizational scholars, have the challenge and responsibility to investigate how climate change will reshape value chains, supply networks, provisions of energy and water, and how governance arrangements can respond to these changes. No doubt the changes we anticipate are without precedent which will require new approaches to planning, decision-making and organizational adaptation. Sabanci University School of Management accepts and welcomes this challenge as a Signatory and a Champion of the United Nations Principles of Responsible Management Education.

CDP Turkey will continue its efforts to help the most climate change resilient companies to be visible and attract long-term investors. In this vein, we remain indebted to our host Sabanci University for the ongoing support to our project, to our main sponsor Akbank for their continuous generosity, and to EY Turkey for their rigorous analysis of CDP disclosures and performances presented in this report.

#### Melsa Ararat

Director, CDP Turkey

1 Available on the CDP website: https:// www.cdp.net/ CDPResults/CDPclimate-performanceleadership-index-2014. pdf. 2 Usually the CDLI is calculated as the top 10% of the total regional sample population, although the cut off may be based on another criteria.

## **Company Responses Overview**

#### **Response Rates**

- Since 2011 the total number of responding companies more than doubled.
- 41 companies responded in 2014 (highest number since CDP climate change was launched in Turkey).
- However, compared to last year increase in response rate is modest (+ 5%).

#### **First-time responders**

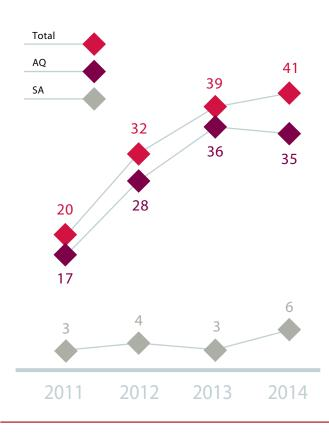
- Number of companies responding to the CDP climate change information request has increased each year (Figure 2).
- 90% of first-time responders in 2011 have continued to report every year since.

Figure 1 shows the percentage of companies responding to the CDP climate change information request in Turkey since 2011<sup>1</sup>. SA companies are included in the response data in Figure 1, but not in the rest of the analysis to this report.

- 80% of last year's first-time responders have again reported this year.
- Only 10% of responding companies in 2014 are reporting for the first time.

**Figure 1** Number of companies responding to CDP climate change information request in Turkey since 2011





1 AQ: Answered Questionnaire. Of the AQs, Duran Doğan responded late to the CDP climate change questionnaire in 2014 and thus its responses have not been included in the analysis section of this report but only in the response rate data in Figure 1. SA: See Another. Company is either a subsidiary of another responding company or has merged during the reporting process.

#### **Disclosure and performance**

- A small core of leading companies in Turkey are taking climate change management seriously, making good progress and getting further ahead of other Turkish companies each year.
- Improvements in disclosure scores: All the companies who scored in the top 50% of Turkish companies in 2014 showed improvement relative to their 2013 scores. However, only 47% of the companies who scored in the bottom 50% achieved an improvement.
- Improvements in performance scores: Of the companies who received the top 50% of performance scores, 71% achieved an

improvement in their performance score relative to 2013. Conversely, only 59% of the bottom 50% achieved an improvement.

- Most responding companies report integrating climate change into their organizations' mechanisms and procedures for governance (91%), strategy (85%) and risk management (82%).
- However, many companies (47%) are not yet setting emissions reduction targets and even more companies are still not getting their emissions data verified (71%).

**Figure 3** Improvements in disclosure and performance % companies recording improvements in their performance or disclosure scores in 2014



### **Company Responses Overview**

## **GOVERNANCE AND STRATEGY**

Increasingly, companies in Turkey have stronger governance structures and strategies for climate change. This is reflected in increases in percentages associated with questions on senior level responsibility associated with climate change, integration of climate change into business stretegy, and having a climate risk management procedure in place.

## **CLIMATE CHANGE RISKS**

Among the companies that responded to this question in 2014, 90% indentified climate change risks driven by changes in regulation, 94% identified risks driven by changes in physical climate parameters, and 90% identified risks driven by changes in other climate-related developments. Most commonly reported risks are presented on the right.

#### **CLIMATE CHANGE OPPORTUNITIES**

Among the companies that responded to this question in 2014, 91% indentified climate change opportunities driven by changes in regulation, 78% driven by changes in physical climate parameters, and 91% driven by changes in other climate-related developments. Most commonly reported opportunities are presented on the right.

## **EMISSIONS: SCOPE 1 AND SCOPE 2**

In 2014, 94% of companies reported their Scope 1 and Scope 2 emissions. This represents a significant increase from 89% in 2013 and 80% in 2012. However, a significant portion of respondents (44%) reported an increase in their emissions. On the positive side, 38% reported a decrease in Scope 1 and Scope 2 emissions.

## TARGETS

Only 53% of companies have targets for reducing emissions from their core operations. More should be done to decouple business growth from emissions growth as Turkey's economy is expected to grow in the near future.

#### VERIFICATION

Only a few companies (29%) indicated that Scope 1 and 2 emissions have been externally assured or assurance is underway. Interest in verification is expected to grow given the new regulations on Measurement, Reporting and Verification (MRV) systems requiring companies in energy intensive sectors to get external verification starting from 2015.

## **SCOPE 3 EMISSIONS**

In 2014, 64% of companies reported Scope 3 emissions representing a significant increase from 42% in 2013. However, reporting on Scope 3 indirect emissions is still at a very early stage and hence companies are yet to build capacity to successfully assess and report on many of their impacts across their value chains.

**64%** of responding companies reported Scope 3 emissions

**29%** indicated that Scope 1 and Scope 2 emissions has been externally assured or assurance is underway, up from 24% in 2013

29%

**35%** have an absolute emissions reduction target

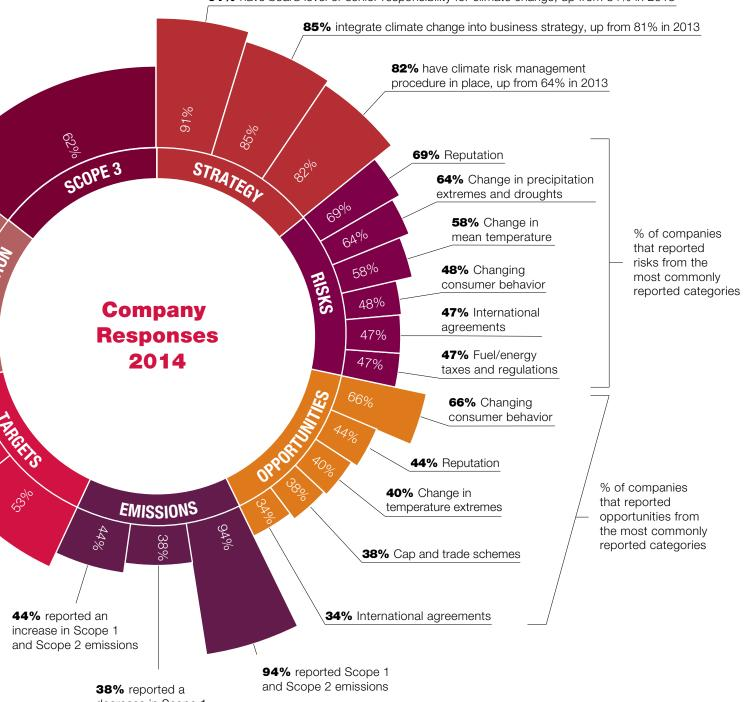
**53%** have an emissions reduction target, up from 33% in 2011

4

5

6

2



91% have board level or senior responsibility for climate change, up from 84% in 2013

decrease in Scope 1

and Scope 2 emissions

## **CDP Turkey 2014: Climate Leaders**

CDP TURKEY 2014 CLIMATE DISCLOSURE LEADERSHIP INDEX (CDLI)							
T. Garanti Bankası A.Ş.	Financials	92					
Coca-Cola İçecek A.Ş.	Consumer Staples	91					
Zorlu Enerji Elektrik Üretim A.Ş.	Utilities	89					
Ekoten Tekstil Sanayi ve Ticaret A.Ş.	Consumer Discretionary	89					
Noor Fındık Sanayi ve Ticaret Ltd Şti.	Consumer Staples	89					

## 2014 leadership criteria

# Each year, company responses are analyzed and scored against two parallel scoring schemes: performance and disclosure.

The performance score assesses the level of action, as reported by the company, on climate change mitigation, adaptation and transparency. Its intent is to highlight positive climate action as demonstrated by a company's CDP response. A high performance score signals that a company is measuring, verifying and managing its carbon footprint, for example by setting and meeting carbon reduction targets and implementing programs to reduce emissions in both its direct operations and supply chain.

The disclosure score assesses the completeness and quality of a company's response. Its purpose is to provide a summary of the extent to which companies have answered CDP's questions in a structured format. A high disclosure score signals that a company provided comprehensive information about the measurement and management of its carbon footprint, its climate change strategy and risk management processes and outcomes.

The highest scoring companies for performance and/ or disclosure enter the Climate Performance Leadership Index (CPLI) and/or the Climate Disclosure Leadership Index (CDLI). Public scores are available on the CDP website and in CDP reports, through Bloomberg terminals, Google Finance and Deutsche Boerse's website.

# CDP 2014 CLIMATE PERFORMANCE LEADERSHIP INDEX (CPLI)\*Arçelik A.Ş.Consumer DiscretionaryATofaş Türk Otomobil Fabrikası A.Ş.Consumer DiscretionaryA

(\*) CPLI is a global index which includes all A band performers from all countries (In total 187 in 2014) regardless of their market capitalization however the CDLI is calculated on a regional basis.

#### What are the CPLI and CDLI criteria?

# To enter the CPLI (Performance Band A), a company must:

- Make its response public and submit via CDP's Online Response System
- Attain a performance score greater than 85
- Score maximum performance points on question 12.1a (absolute emissions performance) for GHG reductions due to emission reduction actions over the past year (4% or above in 2014)
- Disclose gross global Scope 1 and Scope 2 figures
- Score maximum performance points for verification of Scope 1 and Scope 2 emissions
- Furthermore, CDP reserves the right to exclude any company from the CPLI if there is anything in its response or other publicly available information that calls into question its suitability for inclusion.

Note: Companies that achieve a performance score high enough to warrant inclusion in the CPLI, but do not meet all of the other CPLI requirements are classed as Performance Band A– but are not included in the CPLI.

To enter the CDLI, a company must:

- Make its response public and submit via CDP's Online Response System
- Achieve a score within the top 10% of scored companies in the regional sample\*

\* Note: Usually the CDLI is calculated as the top 10% of the total regional sample population, although the cut off may be based on another criteria.

# How are the CPLI and CDLI used by investors?

Good performance and disclosure scores are used by investors as a proxy of good climate change management or climate change performance of companies.

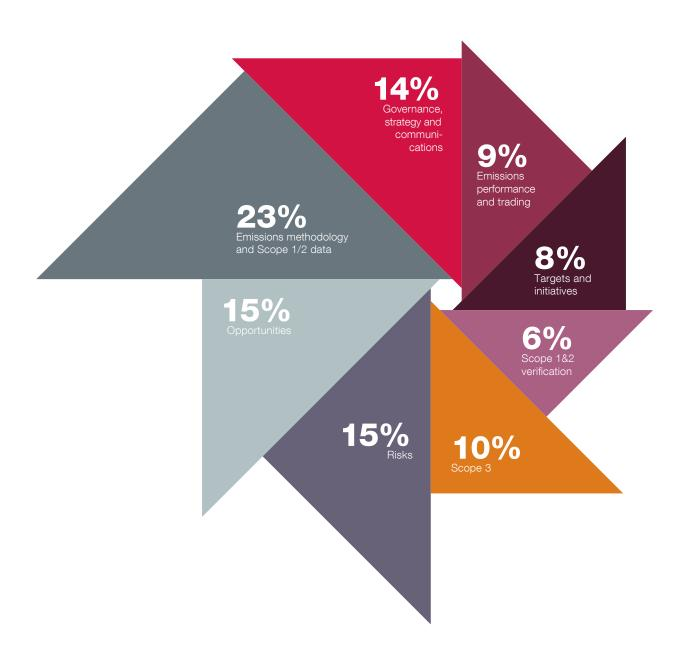
Investors identify and then engage with companies to encourage them to improve their score. The 'Aiming for A' initiative which was initiated by CCLA Investment Management is driven by a coalition of UK asset owners and mutual fund managers. They are asking major UK-listed utilities and extractives companies to aim for inclusion in the CPLI. This may involve filing supportive shareholder resolutions for Annual General Meetings occurring after September 2014.

Investors are also using CDP scores for creation of financial products. For example, Nedbank in South Africa developed the Nedbank Green Index. Disclosure scores are used for selecting stocks and performance scores for assigning weight.

For further information on the CDLI and the CPLI and how scores are determined, please visit <u>www.cdp.net/guidance</u>.

## **CDP Disclosure Scores**

Relative weight of elements in determining the disclosure score

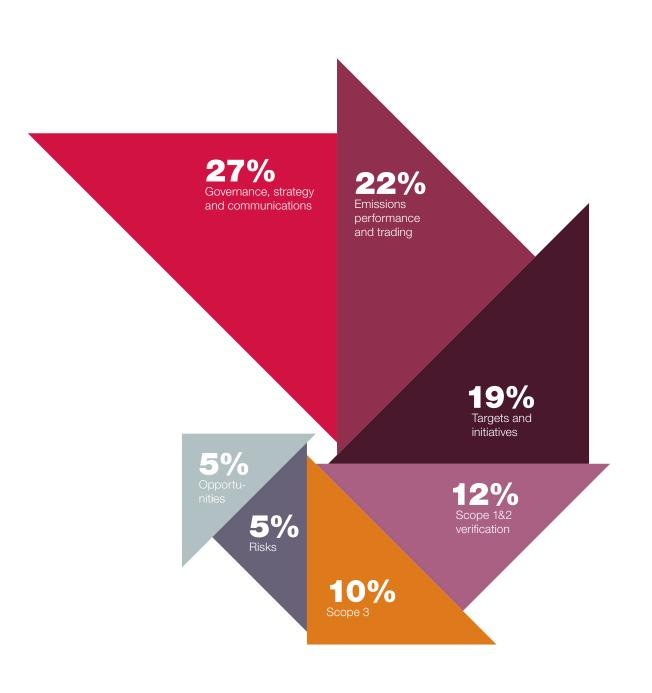


#### How the disclosure score is calculated



## **CDP Performance Scores**

#### Relative weight of elements in determining the performance bands



#### How the performance score is calculated



## **CDP Turkey: Respondents in 2014**

#### Table 1 BIST-100 Respondents in 2014

Akbank T.A.Ş.	Şekerbank T.A.Ş.
Akenerji Elektrik Üretim A.Ş.	T.Garanti Bankasi A.Ş.
Alarko Holding A.Ş.	T.Sınai Kalkınma Bankası A.Ş.
Arçelik A.Ş.	T.Şişe ve Cam Fabrikaları A.Ş.
Aselsan Elektronik Sanayi ve Ticaret A.Ş.	Tav Havalimanları Holding A.Ş.
Bagfaş Bandırma Gübre Fabrikaları A.Ş.	Tofaş Türk Otomobil Fabrikası A.Ş.
Brisa Bridgestone Sabancı Lastik Sanayi ve Ticaret A.Ş.	Turkcell İletişim Hizmetleri A.Ş.
Coca-Cola İçecek A.Ş.	Türk Ekonomi Bankası A.Ş.
Çelebi Hava Servisi A.Ş.	Türkiye Halk Bankası A.Ş.
Çimsa Çimento Sanayi ve Ticaret A.Ş.	Vestel Elektronik Sanayi ve Ticaret A.Ş.
İhlas Ev Aletleri İmalat Sanayi ve Ticaret A.Ş.	Zorlu Enerji Elektrik Üretim A.Ş.
Kardemir Karabük Demir Çelik Sanayi ve Ticaret A.Ş.	Anadolu Cam Sanayii A.Ş. (SA)
Netaş Telekomünikasyon A.Ş.	OMV Petrol Ofisi A.Ş. (SA)
Petkim Petrokimya Holding A.Ş.	Trakya Cam Sanayii A.Ş. (SA)

Table 2 Non BIST-100 Respondents in 2014	
Akçansa Çimento Sanayi ve Ticaret A.Ş.	Yüksel İnşaat A.Ş.
Boyner Büyük Mağazacılık A.Ş.	Noor Fındık Sanayi ve Ticaret Ltd Şti.
Ekoten Tekstil Sanayi ve Ticaret A.Ş.	Duran Doğan Basım ve Ambalaj A.Ş. (*)
Vestel Beyaz Eşya Sanayi ve Ticaret A.Ş.	Mondi Tire Kutsan Kağıt ve Ambalaj Sanayi A.Ş. (SA)
Yünsa Yünlü Sanayi ve Ticaret A.Ş.	Sun Tekstil Sanayi ve Ticaret A.Ş. (SA)
Zorlu Doğal Elektrik Üretimi A.Ş.	Tesco KİPA (SA)
Orduspor Sportif Faaliyetler A.Ş.	

#### **EY Turkey Commentary**

EY Turkey is proud to be the report writing sponsor of the CDP Turkey Climate Change Report for the fifth consecutive year. Our role as report writing sponsor is just one of the many initiatives we, as a firm in Turkey, and internationally, are undertaking in order to help our clients transform into leaders in climate change and sustainability with a range of assurance and advisory services.

This year, more Turkish companies responded than ever before and most of those responding improved their disclosure and performance scores from last year. In addition, nearly all respondents reported integrating climate change management into their broader corporate strategies, risk management procedures and with commitment from top management. However, set against this encouraging progress, this year's responses also clearly indicate significant scope for improvement. Many companies are still not setting any emissionreduction targets that could help drive improvement. The majority of Turkish companies also do not get any external assurance of their emissions' data although those that did include many of this year's leaders in terms of disclosure and performance. Proactively managing climate change offers businesses many advantages including enhancing reputation, identifying new products and mitigating risks.

In summary, encouraging progress is being made but more needs to be done. As always, this year's CDP Turkey Report will help to further raise awareness about the issues and opportunities that climate change presents to businesses in Turkey.

Zeynep Okuyan Gökyılmaz Head of Climate Change and Sustainability Services in Turkey



# **CDP Turkey 2014: Response Status Table**

	Company	Sector	2014 Score	2014 Response Status	2013 Response Status	Permission status	Disclosed Emissions	Targets
BIS	T 100 COMPANIES							
	AFYON ÇİMENTO SANAYİ T.A.Ş.	Materials		NR	DP			
	AKBANK T.A.Ş.	Financials	73 D	AQ	AQ	Ρ	000	abs int
	AKENERJİ ELEKTRİK ÜRETİM A.Ş.	Utilities	85 C	AQ	AQ	Ρ	000	
	AKFEN HOLDİNG A.Ş.	Financials		DP	DP			
	AKSA AKRİLİK KİMYA SANAYİİ A.Ş.	Materials		NR	DP			
	AKSA ENERJİ ÜRETİM A.Ş.	Utilities		NR	Х			
	ALARKO GAYRİMENKUL YATIRIM ORTAKLIĞI A.Ş.	Financials		NR	NR			
	ALARKO HOLDİNG	Financials	13	AQ	AQ	Ρ		
	ALKİM ALKALİ KİMYA A.Ş	Materials		NR	NR			
	ANADOLU CAM SANAYİİ A.Ş. (T.Şişe ve Cam Fabrikaları A.Ş.)	Industrials		SA	Х	N/A		
	ANADOLU EFES BİRACILIK VE MALT SANAYİİ A.Ş.	Consumer Staples		DP	NR			
	ANADOLU HAYAT EMEKLİLİK A.Ş.	Financials		NR	NR			
	ANADOLU ISUZU OTOMOTİV SANAYİ VE TİCARET A.Ş.	Industrials		NR	NR			
	ANEL ELEKTRİK PROJE TAAHHÜT VE TİCARET A.Ş.	Materials		NR	Х			
	ARÇELİK A.Ş.	Consumer Discretionary	87 A	AQ	AQ	Ρ	006	abs int
	ASELSAN ELEKTRONİK SANAYİ VE TİCARET A.Ş.	Industrials	85 C	AQ	DP	Ρ	000	
	ASYA KATILIM BANKASI A.Ş.	Financials		NR	NR			
	AYGAZ A.Ş.	Utilities		NR	NR			
	BAGFAŞ BANDIRMA GÜBRE FABRİKALARI A.Ş.	Materials	44	AQ	AQ	Ρ	00	
	BEŞİKTAŞ FUTBOL YATIRIMLARI SANAYİ VE TİCARET A.Ş.	Consumer Discretionary		DP	AQ			
	BİM BİRLEŞİK MAĞAZALAR A.Ş.	Consumer Staples		NR	DP			
	BİZİM TOPTAN SATIŞ MAĞAZALARI A.Ş.	Consumer Staples		NR	NR			
	BORUSAN MANNESMANN BORU SANAYİ VE TİCARET A.Ş.	Materials		DP	DP			
	BRİSA BRIDGESTONE SABANCI LASTİK SAN.VE TİC.A.Ş	Consumer Discretionary	86 B	AQ	AQ	NP	006	int
	ÇELEBİ HAVA SERVİSİ A.Ş.	Industrials	65 D	AQ	AQ	NP	00	
	ÇİMSA ÇİMENTO SANAYİİ VE TİCARET A.Ş.	Materials	66 C	AQ	Х	Ρ	00	
	COCA-COLA İÇECEK A.Ş.	Consumer Staples	91 B	AQ	AQ	Ρ	005	abs int
	DOĞAN ŞİRKETLER GRUBU HOLDİNG A.Ş.	Industrials		NR	DP			
	DOĞAN YAYIN HOLDİNG A.Ş.	Consumer Discretionary		NR	DP			
	DOĞUŞ OTOMOTİV SERVİS VE TİCARET A.Ş.	Consumer Discretionary		DP	NR			
	ECZACIBAŞI YATIRIM HOLDİNG ORTAKLIĞI A.Ş.	Financials		NR	DP			

		2014 Score	2014 Response Status	2013 Response Status	Permission status	Disclosed Emissions	Targets
EİS ECZACIBAŞI İLAÇ, SINAİ VE FİNANSAL YATIRIMLAR SANAYİ VE TİCARET A.Ş.	Sector Health Care	й 	<mark>ສ</mark> ່ວ NR	<b>م ہ</b> DP	<u> </u>		<u>۳</u>
EMLAK KONUT GAYRİMENKUL YATIRIM ORTAKLIĞI A.Ş.	Financials		NR	NR			
ENKA İNŞAAT VE SANAYİ A.Ş.	Industrials		NR	NR			
EREĞLİ DEMİR VE ÇELİK FABRİKALARI T.A.Ş.	Material		NR	DP			
FENERBAHÇE SPORTIF HIZMETLER SANAYİ VE TICARET A.Ş.	Consumer Discretionary		NR	NR			
FORD OTOMOTIV SANAYİ A.Ş.	Consumer Discretionary		DP	DP			
GALATASARAY SPORTİF SINAİ VE YATIRIMLAR A.Ş.	Consumer Discretionary		NR	NR			
GLOBAL YATIRIM HOLDİNG A.Ş.	Financials		NR	Х			
GOODYEAR LASTIKLERİ T.A.Ş.	Consumer Discretionary		DP	NR			
GÖLTAŞ GÖLLER BÖLGESİ ÇİMENTO SAN. VE TİC.A.Ş.	Materials		NR	NR			
GÖZDE GİRİŞİM SERMAYESİ YATIRIM ORTAKLIĞI A.Ş.	Financials		NR	NR			
GSD HOLDING A.Ş.	Financials		NR	NR			
GÜBRE FABRİKALARI T.A.Ş.	Materials		NR	NR			
H.Ö. SABANCI HOLDİNG A.Ş.	Financials		DP	AQ			
HALK GAYRİMENKUL YATIRIM ORTAKLIĞI A.Ş.	Financials		NR	Х			
HÜRRİYET GAZETECİLİK VE MATBAACILIK A.Ş.	Consumer Discretionary		NR	NR			
İHLAS EV ALETLERİ İMALAT SANAYİ VE TİCARET A.Ş.	Consumer Discretionary	61 C	AQ	AQ	Ρ	00	abs
İHLAS HOLDİNG A.Ş.	Financials		NR	NR			
İPEK DOĞAL ENERJİ KAYNAKLARI ARAŞTIRMA VE ÜRETİM A.Ş.	Materials		NR	NR			
İŞ GAYRİMENKUL YATIRIM ORTAKLIĞI A.Ş.	Financials		NR	NR			
İTTİFAK HOLDİNG A.Ş.	Financials		NR	NR			
İZMİR DEMİR ÇELİK SANAYİ A.Ş.	Materials		NR	NR			
KARDEMİR KARABÜK DEMİR ÇELİK SANAYİ VE TİCARET A.Ş.	Materials	70 D	AQ	AQ	NP	00	
KARSAN OTOMOTİV SANAYİİ VE TİCARET A.Ş.	Consumer Discretionary		DP	NR			
KARTONSAN KARTON SANAYİ VE TİCARET A.Ş.	Materials		DP	NR			
KOÇ HOLDİNG A.Ş.	Industrials		NR	DP			
KONYA ÇİMENTO SANAYİİ A.Ş.	Materials		NR	NR		-	
KOZA ALTIN İŞLETMELERİ A.Ş.	Materials		NR	NR			
KOZA ANADOLU METAL MADENCİLİK İŞLETMELERİ A.Ş.	Industrials		NR	NR			
METRO TİCARİ VE MALİ YATIRIMLAR A.Ş.	Financials		NR	NR			
MİGROS TİCARET A.Ş.	Consumer Staples		DP	NR			

Company	Sector	2014 Score	2014 Response Status	2013 Response Status	Permission status	Disclosed Emissions	Targets
 MUTLU AKÜ VE MALZEMELERİ SANAYİİ A.Ş	Industrials		NR	Х			
NET HOLDİNG A.Ş.	Consumer Discretionary		NR	NR			
NET TURİZM TİCARET VE SANAYİ A.Ş.	Consumer Discretionary		NR	Х			
NETAŞ TELEKOMÜNİKASYON A.Ş.	Telecommunication Services	53 D	AQ	DP	NP	00	
OMV PETROL OFİSİ A.Ş. (OMV)	Energy		SA	Х	N/A		
OTOKAR OTOMOTİV VE SAVUNMA SANAYİ A.Ş.	Consumer Discretionary		NR	NR			
PARK ELEKTRİK ÜRETİM MADENCİLİK SANAYİ VE TİCARET A.Ş.	Energy		NR	NR			
PEGASUS HAVA TAŞIMACILIĞI A.Ş.	Industrials		NR	Х			
PETKİM PETROKİMYA HOLDİNG A.Ş.	Materials	83 B	AQ	AQ	Ρ	00	
SASA POLYESTER SANAYİ A.Ş.	Materials		NR	NR			
SİNPAŞ GAYRİMENKUL YATIRIM ORTAKLIĞI A.Ş.	Financials		NR	Х			
ŞEKERBANK T.A.Ş.	Financials	71 D	AQ	AQ	Ρ	000	
TAT GIDA SANAYİİ A.Ş.	Consumer Staples		NR	Х			
T.GARANTİ BANKASI A.Ş.	Financials	92 A -	AQ	AQ	Ρ	000	int
T. İŞ BANKASI A.Ş.	Financials		NR	DP			
T.SINAİ KALKINMA BANKASI A.Ş.	Financials	85 B	AQ	AQ	Ρ	000	abs
T.ŞİŞE VE CAM FABRİKALARI A.Ş.	Consumer Discretionary	85 B	AQ	AQ	NP	00	
TAV HAVA LİMANLARI HOLDİNG A.Ş.	Industrials	64 B	AQ	AQ	Ρ	00	abs
TEKFEN HOLDİNG A.Ş.	Industrials		NR	NR			
TEKNOSA İÇ VE DIŞ TİCARET A.Ş.	Consumer Discretionary		NR	Х			
TEKSTİL BANKASI A.Ş.	Financials		NR	Х			
TOFAŞ TÜRK OTOMOBİL FABRİKASI A.Ş.	Consumer Discretionary	86 A	AQ	NR	Ρ	000	abs int
TORUNLAR GAYRİMENKUL YATIRIM ORTAKLIĞI A.Ş.	Financials		NR	NR			
TRAKYA CAM SANAYİİ A.Ş. (T.Şişe ve Cam Fabrikaları A.Ş.)	Industrials		SA	SA	N/A		
TURCAS PETROL A.Ş.	Energy		NR	NR			
TURKCELL İLETİŞİM HİZMETLERİ A.Ş.	Telecommunication Services	68 D	AQ	NR	Ρ	00	
TÜPRAŞ-TÜRKİYE PETROL RAFİNERİLERİ A.Ş.	Energy		NR	NR			
TÜRK EKONOMİ BANKASI A.Ş.	Financials	44	AQ	AQ	NP	028	abs
TÜRK HAVA YOLLARI A.O.	Industrials		DP	DP			
TÜRK TELEKOMÜNİKASYON A.Ş.	Telecommunication Services		DP	AQ			
TÜRK TRAKTÖR VE ZİRAAT MAKİNELERİ A.Ş.	Industrials		DP	NR			

	9	0	2014 Score	2014 Response Status	2013 Response Status	Permission status	Disclosed Emissions	Targets
		Sector Financials	82 C	AQ	AQ	P	026	
	TÜRKİYE HALK BANKASI A.Ş.	Financials	02.0	DP	AQ	1	000	
	TÜRKİYE VAKIFLAR BANKASI T.A.O.							
	ÜLKER BİSKÜVİ SANAYİ A.Ş.	Consumer Staples		NR	NR			
	VESTEL ELEKTRONİK SANAYİ VE TİCARET A.Ş.	Consumer Discretionary	88 C	AQ	AQ	Ρ	000	abs
	YAPI VE KREDİ BANKASI A.Ş.	Financials		DP	NR			
	YAZICILAR HOLDİNG A.Ş.	Financials		NR	Х			
	ZORLU ENERJİ ELEKTRİK ÜRETİM A.Ş.	Energy	89 C	AQ	AQ	Ρ	000	
NO	N-BIST 100 COMPANIES (*)							
	AKÇANSA ÇİMENTO SANAYİ VE TİCARET A.Ş.	Materials	76 C	AQ	AQ	Ρ	026	int
	BOYNER BÜYÜK MAĞAZACILIK A.Ş.	Consumer Discretionary	51 D	AQ	AQ	NP	005	int
	DURAN DOĞAN BASIM VE AMBALAJ A.Ş.	Materials		AQ	AQ	NP		
	EKOTEN TEKSTİL SANAYİ VE TİCARET A.Ş.	Consumer Discretionary	89 B	AQ	AQ	Ρ	00	abs int
	MONDI TİRE KUTSAN KAĞIT VE AMBALAJ SANAYI A.Ş. (Mondi)	Industrials		SA	SA	N/A		
	NOOR FINDIK SAN. VE TİC. LTD ŞTİ.	Consumer Staples	89 C	AQ	AQ	Ρ	000	int
	ORDUSPOR SPORTIF FAALİYETLER A.Ş.	Consumer Discretionary	68 D	AQ	AQ	NP	000	
	SUN TEKSTİL SANAYİ VE TİCARET A.Ş. (Sun)	Consumer Discretionary		SA	AQ	N/A		
	TESCO KIPA (Tesco)	Consumer Discretionary		SA	SA	N/A		
	VESTEL BEYAZ EŞYA SANAYİ VE TİCARET A.Ş.	Consumer Discretionary	61 D	AQ	AQ	NP		abs int
	YÜKSEL İNŞAAT A.Ş.	Industrials	87 C	AQ	AQ	NP	000	abs
	YÜNSA YÜNLÜ SANAYİ VE TİCARET A.Ş.	Consumer Discretionary	59 D	AQ	AQ	Ρ	000	
	ZORLU DOĞAL ELEKTRİK ÜRETİMİ A.Ş.	Energy	88 C	AQ	AQ	Ρ	00	

(\*) Companies listed but BIST-100 drop-out and/or companies who voluntarily respond to CDP.

#### **KEY TO RESPONSE STATUS TABLE**

- (AQ) Answered questionnaire
- (NR) No response
- (DP) Declined to Participate

(X) Company was not included in any CDP samples in that year (SA) Company is either a subsidiary or has merged during the reporting process. See company in brackets for further information on company status. (NP) Non-public

(P) Public

- Disclosed Scope 1 Emissions
- Disclosed Scope 2 Emissions
- Disclosed Scope 3 Emissions

abs Absolute targets Intensity targets

CDLI Turkey Leader **CPLI** Leader

Notes
-------


Main Sponsor



Report Sponsor and Scoring Partner

Building a better working world

CDP Turkey 2014 Report has been made carbon neutral by MyClimate Turkey



#### Important Notice

The contents of this report may be used by anyone providing acknowledgement is given to CDP Worldwide (CDP). This does not represent a license to repackage or resell any of the data reported to CDP or the contributing authors and presented in this report. If you intend to repackage or resell any of the contents of this report, you need to obtain express permission from CDP before doing so.

EY, Sabanci University and CDP have prepared the data and analysis in this report based on responses to the CDP 2014 information request. No representation or warranty (express or implied) is given by EY, Sabanci University or CDP as to the accuracy or completeness of the information and opinions contained in this report. You should not act upon the information contained in this publication without obtaining specific professional advice. To the extent permitted by law, EY, Sabanci University and CDP do not accept or assume any liability, responsibility or duty of care for any consequences of you or anyone else acting, or refraining to act, in reliance on the information contained in this report or for any decision based on it. All information and views expressed herein by CDP and/or EY, and/or Sabanci University is based on their judgment at the time of this report and are subject to change without notice due to economic, political, industry and firm-specific factors. Guest commentaries where included in this report reflect the views of their respective authors; their inclusion is not an endorsement of them.

EY, Sabanci University and CDP and their affiliated member firms or companies, or their respective shareholders, members, partners, principals, directors, officers and/or employees, may have a position in the securities of the companies discussed herein. The securities of the companies mentioned in this document may not be eligible for sale in some states or countries, nor suitable for all types of investors; their value and the income they produce may fluctuate and/or be adversely affected by exchange rates.

CDP Worldwide' and 'CDP' refer to CDP Worldwide, a United Kingdom company limited by guarantee, registered as a United Kingdom charity number 1122330.

© 2014 CDP Worldwide. All rights reserved.



#### **CDP Contacts**

Partner Contacts

**Sue Howells** Co-Chief Operating Officer

**Daniel Turner** Head of Disclosure

James Hulse Head of Investor Initiatives

Antigone Theodorou Director, Global Operations

#### CDP

40 Bowling Green Lane London, EC1R 0NE United Kingdom Tel: +44 (0) 20 7970 5660 Fax: +44 (0) 20 7691 7316 www.cdp.net info@cdp.net Melsa Ararat Director

Mirhan Köroğlu Göğüş Project Manager

Sabanci Univerty Orhan Tuzla 34956 Istanbul Turkey Tel: +90 (0) 2164839682 cdpturkey.sabanciuniv.edu cdp@sabanciuniv.edu

#### **Report Writer Contacts**

Melsa Ararat CDP Turkey

Mirhan Köroğlu Göğüş CDP Turkey

Esra Süel Imperial College

Zeynep Okuyan EY Turkey

Richards Betts EY Turkey

**Eren Özden** EY Turkey

Mahfuz Güngör EY Turkey

Merve Yayla EY Turkey

Hilal Kofuncuoğlu EY Turkey

Main Sponsor



Report Sponsor

